



Water



WATER RATES

Current Water Rate -\$1.66 per m³ Proposed Water Rate – \$1.85 per m³ Difference of - \$0.19 per m³



WATER FLAT RATE

Current Water Flat Rate - \$ 45.62 Proposed Water Flat Rate – \$ 51.00

Difference of – \$ 5.38

WATER BILL

Assuming average consumption of

8m³ per person

| Сп | rrent |
|----|--------|
| LU | ITEIIL |

Consumption – (32 m³ @ \$1.66) \$ 53.12

Flat Rate -

Total

<u>\$45.62</u>

Monthly


<mark>\$ 98.7</mark>4

Ş 90.7

98.74

\$ 49.37


| Proposed | | | |
|--|-----|------|----|
| Consumption – (32 m ³ @ \$ 59.20 | \$1 | 85) | |
| Flat Rate | | | |
| <u>\$ 51.00</u> | | | |
| Total | \$ | 110. | 20 |
| Monthly Increase | \$ | 55. | 10 |
| of 11.6% | | | |



RODNEY SEWAGE RATES

Current Sewage Rate -\$2.77 per m³ Proposed Sewage Rate – \$ 2.91 per m³

Increase of – \$ 0.14 per m³



RODNEY SEWAGE FLAT RATE

Current Sewage Flat Rate - \$ 73.62 Proposed Sewage Flat Rate – \$ 75.00


Increase of – \$ 1.38

RODNEY SEWAGE BILL

Assuming average consumption of

8m³ per person


| | Curren | t | Р | roposed | | |
|--------|---------------------------|--------------------------|------------------------|--------------------------|----------|----|
| Consu | umption – (32 \$ 88.64 | m ³ @ \$2.77) | - | tion – (32 m³ @ 93.12 | \$2.91) | |
| Flat R | ate - <u>\$ 73.62</u> | | Flat Rate <u>\$</u> | 75.00 | | |
| Total | | <mark>\$ 162.</mark> 26 | Total | Overall | \$ 168.1 | 12 |
| Mont | hly | | Monthly | Increase of | \$ 84.0 | 6 |
| | \$ 81.13 | | | 3.6% | | |



WEST LORNE SEWAGE RATES

Current Sewage Rate -\$ 2.65 per m³ Proposed Sewage Rate – \$ 2.70 per m³

Increase of – \$ 0.05 per m³



WEST LORNE SEWAGE FLAT RATE

Current Sewage Flat Rate - \$ 70.60 Proposed Sewage Flat Rate – \$ 72.00

Increase of – \$ 1.40

WEST LORNE SEWAGE BILL

Assuming average consumption of

8m³ per person

| Current | Proposed |
|--|--|
| Consumption – (32 m ³ @ \$2.65) \$ 84.80 | Consumption – (32 m ³ @ \$2.70) \$ 86.40 |
| Flat Rate - <u>\$ 70.60</u> | Flat Rate <u>\$72.00</u> |
| Total \$155.40 | Total Overall \$158.40 |
| Monthly | Monthly Increase of \$ 79.20 |
| \$ 77.70 | 1.93% |

RODNEY WATER & SEWAGE FEES COMPARISON Assuming average consumption of 8m³ per person

Current

| Water Consumption (32 m ³ @ \$1.66) \$ 53.12 | | |
|---|-----------------|--|
| Water Flat Rate | \$ 45.62 | |
| Sewage Consumption - \$2.77) \$88.64 | - (32 m³ @ | |
| Sewage Flat Rate - | <u>\$ 73.62</u> | |
| Total | \$ 261.00 | |
| Monthly | \$ 130.50 | |

Proposed

| Water Consumption (32 m ³ @ \$1.85) \$ 59.20 | | | |
|---|-------------------------|--|--|
| Water Flat Rate \$ 51.0 | 00 | | |
| Consumption – (32 m ³ @ \$2.91) | \$ 86.40 | | |
| Flat Rate | <u>\$ 75.00</u> | | |
| Overall Increase Total of 6.64% | \$ 278.32 | | |
| Monthly OR \$4.33 per month | \$ 139.1 <mark>6</mark> | | |
| | | | |

WEST LORNE WATER & SEWAGE FEES COMPARISON Assuming average consumption of 8m³ per person

Current

| Water Consumption (32 m ³ @ \$1.66) \$ 53.12 | | |
|---|-------------------------|--|
| Water Flat Rate | \$ 45.62 | |
| Sewage Consumption – (32 m ³ @ \$2.65) | | |
| \$ 84.80 | | |
| Sewage Flat Rate - | <u>\$ 70.60</u> | |
| Total | \$ 254.1 <mark>4</mark> | |
| Monthly | \$ 127.07 | |

Proposed

| Water Consumption (32 m ³ @ \$1.85) \$ 59.20 | | | |
|---|---------------------|-----------------|--|
| Water Flat I | C | | |
| Consumption – (32 m ³ @ \$2.70) \$ 86.40 | | | |
| Flat Rate | Overall Increase of | <u>\$ 72.00</u> | |
| Total | 5.69% OR | \$ 268.60 | |
| Monthly | \$3.62 per month | \$ 134.30 | |

RESIDENTIAL TAX BILL

Municipal \$52.10County \$62.28

RESIDENTIAL TAX BILL - \$200,000 ASSESSED VALUE

Municipal – Co 4.23% 3 \$ 52.10 \$

County – 3.75% \$47.76